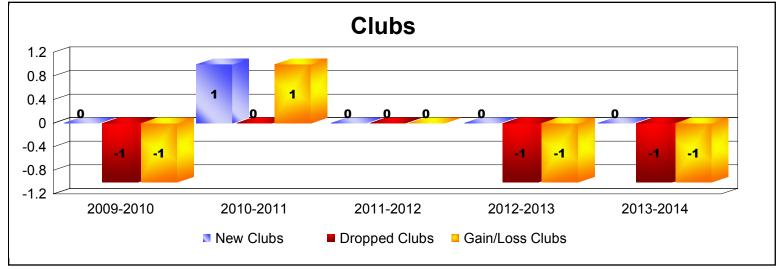
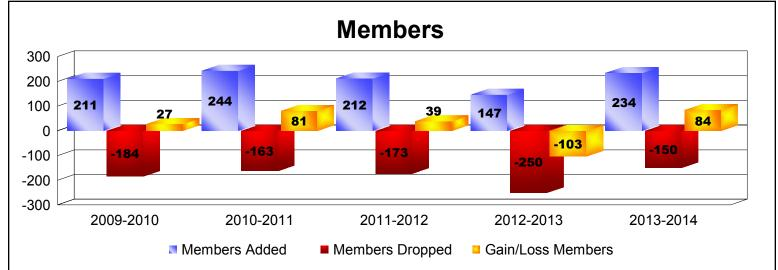
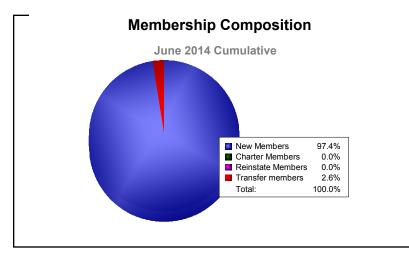
District 332 B

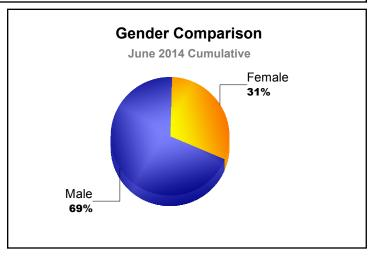
As of June 2014 Cumulative

Year	New Clubs	Dropped Clubs	Gain/ Loss Clubs	New Members	Charter Members	Reinstate Members	Transfer Members	Total Member Added	Total Members Dropped	Gain/ Loss Members
2009-2010	0	-1	-1	208	0	2	1	211	-184	27
2010-2011	1	0	1	221	20	1	2	244	-163	81
2011-2012	0	0	0	206	0	3	3	212	-173	39
2012-2013	0	-1	-1	142	0	4	1	147	-250	-103
2013-2014	0	-1	-1	228	0	0	6	234	-150	84
Average	0	-1	0	201	4	2	3	210	-184	26









MBR0065 Page 1 of 1 9/2/2014 12:30:38PM